Dr. Födisch Umweltmesstechnik AG

MCA 10 HWIR

hnical	data

<u>Analyser</u>		
Housing:	steel sheet housing, 19" format, IP 40; 480 mm x 220 mm x 350 mm (w x h x d), weight approx. 28 kg	
Measuring methods:	 bi-frequency measuring method (NO₂, SO₂, HF*, H₂O, CO₂) gas filter correlation (CO, NO, HCI, NH₃, N₂O, CH₄) zirconium dioxide cell (O₂) 	
Number of meas. components:	max. 12 infrared components (dependent on application) and oxygen	
Accuracy:	< 2% of the respective measuring range	
Zero point correction:	automatical	
Sensitivity correction:	with test gas, once in 6 months	
Cross-sensitivity correction:	additive, multiplicative	
Air pressure correction:	yes	
Standardisation:	dry, wet	
Gas conveyance:	air-jet pump	
Compressed-air connection:	14 bar	
Display/operating:	PC connection via USB (e.g. to the control panel in the analyser cabinet)	
Interfaces:	2 x RS232, USB	
Power supply:	110 V bis 230 V, 50/60 Hz, 300 W	
Photometer:	 spectral range: 116 µm gas path: continuously heated, standard 185 °C (higher temperatures on request) path length of measuring cell: adjustable 210 m dead volume of measuring cell: < 1 I particle filter: 2 µm 	
Analyser cabinet		
Dimensions:	steel sheet cabinet, 800 mm x 2100 mm x 600 mm (w x h x d)	
Weight:	approx. 200300 kg (depending on fitments)	
Display/operating:	integrated 15" control panel with touch surface, 1024 x 768 Pixel	
<u>System</u>		
Ambient temperature:	540 °C	
Relative humidity:	max. 90% (non-condensing)	
Compressed-air connection:	46 bar (dependent on application)	
Compressed-air consumption:	approx. 1 m ³ /h (dependent on application)	
Calibration:	 zero point: automatical with instrument air span point: with test gas, optionally automatical 	
Interfaces:	analogue outputs, Modbus, Profibus, further on request	
Inputs:	for analogue and digital signals	
Digital outputs:	failure, maintenance, maintenance requirement, measuring range switch-over, other	
Analogue output:	4 20 mA	
Remote control:	Ethernet, analogue modem	
Power supply:	230 V or 400 V / 50 Hz, 4000 W (analyser cabinet, air conditioner, probe) + 100 W/m measuring gas pipe	
Suitability test:	DIN EN 15267, QAL1, CertNo.: 1729865-ts; DIN EN 15267-3; certification: MCERTS, CertNo.: Sira MC140256/01; DIN EN 15267-3, TA Luft, 17 th , 27 th BImSchV (as system part)	
Special models are possible on reques	t.	
ICERTS certified according to DIN EN 1	5267-3	



MCA 10 HWIR **Product Information**

The multi component analyser MCA 10 HWIR serves the continuous emission measurement of pollutants in flue gas (e.g. CO, NO, N₂O, NO₂, NH₃, CH₄, HCl, SO₂, HF*; as system additionally TOC) and the measurement of CO₂, H₂O and O₂ as well as the continuous process control.

The device is suitability tested according to DIN EN 15267-3 and certified in compliance with QAL1 as well as MCERTS Performance Standards. As a part of the analyser system MCA 10 HWIR it is suitability tested and certified for systems after "TA Luft", 17th and 27th BImSchV according to DIN EN 15267-3.

Application

The MCA 10 HWIR is applicable all-purpose for measurement of emissions, raw gases or processes. As system in regulatory and operational emission measurement systems, amongst others, it serves the exhaust concentration control in combustion plants with different types of fuel, the thermal waste treatment, the combustion optimisation and the process management control.

Application examples:

- · Power plants
- Waste incineration plants
- Refineries
- Cement industry
- · Industrial exhaust air
- Paper mills
- · Glass industry
- Chemical industry



Function

By the functional principle of the multi component analyser MCA 10 HWIR up to twelve infrared gas components can be detected simultaneously. As measuring methods bi-frequency measuring method and gas filter correlation are applied. Optionally, an oxygen measurement via zirconium dioxide cell is possible.

The analyser evaluates internally all specification-depending required concentrations with all necessary compensations and standardisations. By a connected PC the visualisation and operating with device-own user software is executed. The operating surface is designed for one-click operating via touch function.

Optionally, the additional connections at the device can be used for connection of external devices (e.g. for measurement of total organic carbon or mercury).

© Dr. Födisch Umweltmesstechnik AG 2002 - 2016

Dr. Födisch Umweltmesstechnik AG Zwenkauer Strasse 159 04420 Markranstädt Germany

Fax:

Phone: +49 34205 755-0 +49 34205 755-40 E-mail: sales@foedisch.de Internet: www.foedisch.de





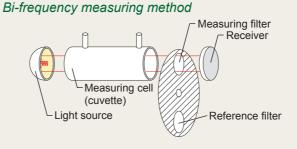


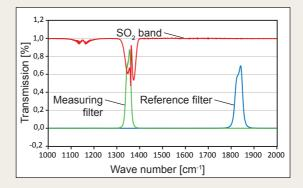
Dr. Födisch Umweltmesstechnik AG

Measuring ranges

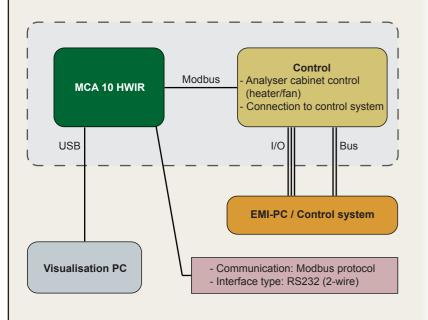
Component	Certification range	Measuring range 2	Measuring range 3
СО	075 mg/m³	0300 mg/m ³	05000 mg/m³
CO ₂	025 vol. %	050 vol. %	-
NO	0200 mg/m ³	0400 mg/m ³	03000 mg/m ³
NO ₂	050 mg/m³	0500 mg/m³	-
N ₂ O	050 mg/m³	03000 mg/m ³	-
NH ₃	010 mg/m³	050 mg/m³	0500 mg/m³
SO ₂	075 mg/m³	0300 mg/m ³	02500 mg/m³
HCI	015 mg/m³	090 mg/m ³	05000 mg/m³
HF*	-	020 mg/m ³	-
H ₂ O	040 vol. %	-	-
CH ₄	050 mg/m³	0500 mg/m³	-
TOC	015 mg/m³	030 mg/m ³	-
0 ₂	025 vol. %	-	-

Measuring methods





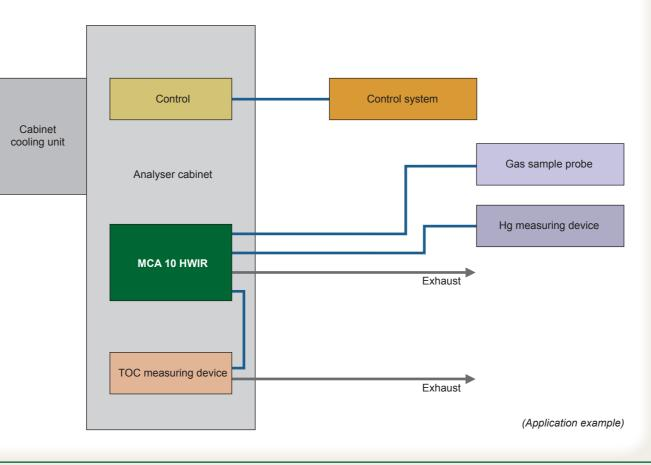
Design of CPU components



The system design consists basically of three logic units:

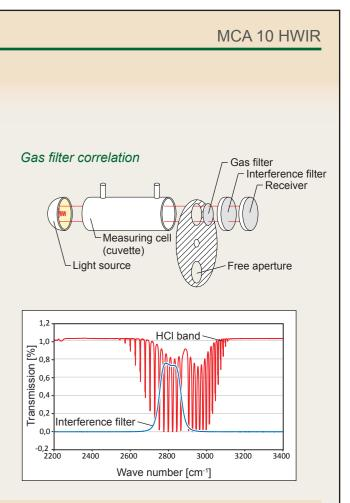
- Multi component analyser MCA 10 HWIR
- · Visualisation PC with user software
- · PLC control for analyser cabinet





© Dr. Födisch Umweltmesstechnik AG 2002 - 2016

MCA 10 HWIR - Product Information - Version 2.2 - en



Highlights of the device

- modularly structured hot gas analyser system (without gas cooler)
- continuous, extractive measurement of up to twelve infrared components
- field-proven components, modern photometer technology
- long operation times, high reliability
- compact 19" insertion of the analyser \rightarrow easy mounting
- easy system design
- * pre-calibrated \rightarrow immediately deployable
- integrated control
- integrated zero gas provision
- self control (additional control of inlet temperature)
- zero point drift control
- remote diagnosis and system setting via Ethernet
- first-class price-performance ratio